Data Coaster by Joanna Bou Fadel

DATE February 12, 2018

PREPARED FOR

Interface Design 4 - Prof. Dr. Jens Geelhaar

Winter Semester 2017/18 Interface Design - Media Art and Design (M.F.A.)



DataCoaster

Measures the consumption rate during a time interval

DataCoaster

How does it work?





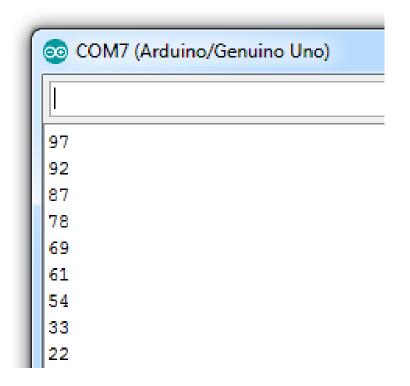


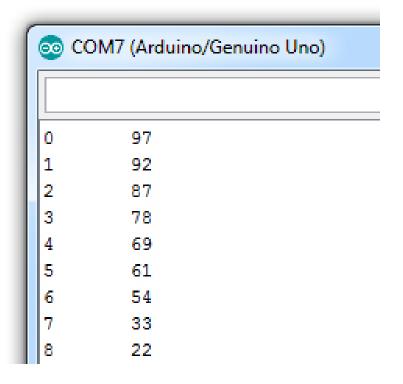
Arduino

Force sensor

Battery

```
#include <EEPROM.h>
int addr = 0;
void setup() {
  Serial.begin(9600);
  pinMode(0, INPUT);
}
void loop() {
  int sensorval = analogRead(0);
  sensorval = map(sensorval, 0, 1023, 0, 100); //convert the values
  Serial.println(sensorval, DEC); //retrieve the values
  delay(60000); //add a delay of 1 minute
  EEPROM.write(addr, sensorval); //store the value on the equivalent byte
  addr = addr + 1; //move to the next byte
```

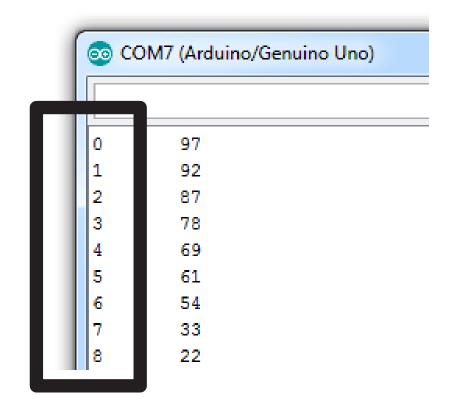




Sensor values

Data retrieved

EEPROM address (byte) equivalent to minutes



DataCoaster

Future components?

Thank you!