See-through Techniques for Referential Awareness in Collaborative Virtual Reality

Ferran Argelaguet^a, Alexander Kulik^b, André Kunert^b, Carlos Andujar^a, Bernd Froehlich^b

^aMOVING Research Group, Universitat Politècnica de Catalunya ^bVirtual Reality Systems Group, Faculty of Media, Bauhaus-Universität Weimar

Abstract

Multi-user virtual reality systems enable natural collaboration in shared virtual worlds. Users can talk to each other, gesture and point into the virtual scenery as if it were real. As in reality, referring to objects by pointing results often in a situation whereon objects are occluded from the other users' viewpoints. While in reality this problem can only be solved by adapting the viewing position, specialized individual views of the shared virtual scene enable various other solutions. As one such solution we propose show-through techniques to make sure that the objects one is pointing to can always be seen by others. We first study the impact of such augmented viewing techniques on the spatial understanding of the scene, the rapidity of mutual information exchange as well as the proxemic behavior of users. To this end we conducted a user study in a co-located stereoscopic multi-user setup. Our study revealed advantages for show-through techniques in terms of comfort, user acceptance and compliance to social protocols while spatial understanding and mutual information exchange is retained. Motivated by these results we further analyze whether show-through techniques may also be beneficial in distributed virtual environments. We investigated a distributed setup for two users, each participant having its own display screen and a minimalist avatar representation for each participant. In such a configuration there is a lack of mutual awareness, which hinders the understanding of each other's pointing gestures and decreases the relevance of social protocols in terms of proxemic behavior. Nevertheless, we found that show-through techniques can improve collaborative interaction tasks even in such situations.

Keywords: Evaluation/methodology, Interaction Techniques, 3D Pointing, Collaborative Virtual Reality

1. Introduction

Multi-user virtual reality enables the joint experience of a shared 3D space in a similar way as in real life. Consequently, natural forms of gestural communication, such as pointing, can immediately be used for the collaborative



Figure 1: The first two images (a, b) illustrate the issue of interpersonal occlusion between two tracked users in a multi-user VR system: an object that is fully visible to one user (a) cannot or only partially be seen from other viewpoints (b). Show-through techniques can improve target discovery in such situations by showing the indicated object through the occluding environment (c).

Preprint submitted to Elsevier

inspection of computer-generated 3D models. Such real-world correspondence also results in real-world problems. One might want to show a virtual object to colleagues, but the object might be occluded from their respective view-points. To solve this problem in reality, people have to walk around the occluding objects to obtain a suitable viewing position. A common behavior is to move close to the person who is pointing in order to see the specified object (e. g. by looking over his shoulder), which can result in a physical proximity of users that does not comply with social protocols of formal presentations.

Co-located multi-user systems offer the possibility to provide each user with an individual view of the shared 3D scene [1]. Our central idea is to equip users with augmented viewing capabilities for allowing them to look through objects if another person points at an occluded target. In particular, x-ray vision techniques are promising candidates, considering that they can be used to reveal hidden objects while maintaining most of the 3D local context information. We refer to these novel type of collaborative interaction techniques as "show-through" techniques, since the objects being pointed at are showing through occluding objects. We hypothesized that users would greatly appreciate show-through techniques and also that they would maintain larger distances to each other in order to feel more comfortable. On the other hand, we were concerned about the understanding of spatial relations in the presented 3D scene, as users can see referred objects without being actively involved in their visual discovery. Though, objects can be identified more rapidly if occluding objects vanish automatically, it is likely to be more difficult to understand and memorize their exact 3D location in a complex environment. In addition, most humans are not experienced with such "magical" viewing capabilities.

Our study on show-through usability in a co-located multi-user VR system revealed that users become rapidly proficient with augmented vision and appreciate the techniques for facilitating collaboration at convenient interpersonal distances. Furthermore, we found no evidence of any negative impact of show through techniques on the spatial understanding of the 3D model. In such a co-located situation, the actions of collaborators are very noticeable and thereby afford excellent understanding of spatial references. In a remote collaboration scenario though, collaborators are replaced by virtual avatars. In particular for single screen displays, avatars are often hardly visible if the collaborators are working side-by-side and thus the level of co-presence and mutual awareness is much lower. The potential lack of accurate knowledge about the position of others in the shared virtual space may hamper the understanding of spatial references and relations.

Show-through techniques can reduce the chance of ambiguous references in such situations. Selected objects are not only highlighted; they become fully visible by showing through occluding geometry. This visualization aid ensures that others can always see what a remote collaborator is referring to, but not necessarily where the respective items are exactly located. In fact, the ease of discovery may even discourage users from actively examining the scenery around selected objects. Our study on show-through techniques in a distributed setup demonstrates advantages of our augmented vision approach for the rapid identification of objects being pointed at by a remote collaborator. However, in some cases, we also observed that such support of object discovery can indeed affect the users' ability to retrieve these objects later on.

2. Related Work

2.1. Co-Located Multi-User Virtual Reality

Multi-user Virtual Reality can enhance collaborative work in scenarios such as presentations and joint reviews of architectural and mechanical design. Ideally, the interface must not be an obstacle to the direct communication between multiple users in such systems. Unfortunately, most virtual reality display systems do not support multiple tracked, co-located users appropriately. Head-mounted displays strongly compromise the user's visual perception of collaborators and the operational environment. Projection-based systems, on the other hand, are commonly limited to displaying only one stereoscopic view shared by all users. Thus, just one user can see the virtual world in a perspectively correct manner, while surrounding users perceive distorted views. It is impossible in such settings to communicate locations of interest through natural pointing.

Nevertheless, projection-based VR systems are often used by groups of people rather than a single person since their spatial layout affords collaboration [2, 25]. To meet the requirements of group interaction in single view VR setups Simon proposed to render the scene for a fixed viewing position, unaffected by the users' head movement [25]. He argues that basic manipulation techniques can still be well supported in such a setting if the virtual interaction

tools (such as pointing ray, menus, etc) are rendered in a perspective correct for the operating user. This workaround tries to cope with the limitations of single-view projection systems, but it implies that all users perceive a distorted view of the actual scene. The approach also inhibits natural viewpoint maneuvering in terms of head movement. We argue that co-located collaboration in virtual environments requires to render perspectively correct views of the scene for each involved user.

Head-Mounted Displays (HMDs) do provide individual views for each user but most of them also impede the perception of the physical environment including one's own body and that of the others. This hinders direct interaction and largely inhibits gestural communication between team members. If one cannot perceive the physical actions of the others, coordinated activities are hardly possible. Detailed avatar representations of the users can improve this situation [23], but this approach is clearly outperformed by the quality of non-verbal communication in a shared physical reality. See-through HMDs allow superimposing (or augmenting) the visual perception of the real world with computer-generated graphics. Such augmented reality (AR) displays allow collaborative interaction with 3D computer graphics in a natural way, e.g., through direct pointing gestures [3, 20, 5]. However, the quality of the visual perception of both, the real and the virtual environments can only be traded against each other in that case.

More recently, several other concepts to provide a shared 3D virtual reality to multiple users have been proposed. Advances in the development of autostereoscopic [11], volumetric [19, 16] as well as holographic displays [22] promise highly realistic presentations of 3D geometry that multiple users can observe from their respective viewpoints without the use of any special headgear. In our studies, we followed the approach of time-multiplexing the output from multiple video projectors using high frequency LC-shutter technology [15]. Projection-based multi-user VR systems require the users to wear shutter glasses, but compared to HMDs, the impediments of interface hardware to immediate gestural communication between users is minimized.

Salzmann et al. [24] demonstrated the feasibility of bare-handed pointing and tracing to guide the attention of others in a comparable setup. They also found that pointing at an equivalent physical model is still more accurate – particularly for "touching" virtual objects in proximity. This can be explained with the lack of haptic feedback and different focal distances of the real finger and virtual objects which are stereoscopically displayed at the same depth. In order to compensate this, they suggest displaying the pointing direction with a virtual ray if high accuracy is required.

2.2. Referential Awareness

Meaningful exchange of information and collaborative work is only possible if we know what others are referring to. In shared physical spaces deictic gestures like pointing and tracing in combination with verbal hints generally provide sufficient cues for efficient communication. However, if the spatial layout of the explored environment becomes dense and complex, objects and features are not always visible from all involved viewpoints. Awareness of reference gestures and selected objects can thus be compromised due to occlusion. Consider the set of visible objects for one user V_1 and the set of visible objects for a second user V_2 . Objects visible for both users, $V_1 \cap V_2$, do not pose a communication problem. However, one user may point at an object that cannot be seen from the others's viewpoint $V_1 - V_2$ or $V_2 - V_1$.

The obvious way to alleviate this problem is changing the viewpoint, e.g., by looking over the other's shoulder. In computer-mediated collaboration multiple people may even share exactly the same viewpoint. In the context of remote collaboration this approach has been shown to be beneficial as occlusion issues are prevented and referential ambiguity can be minimized [8, 21].

In co-located multi-user VR, instead, this is not an option. Aligning the virtual viewpoints of all involved users necessarily corrupts the notion of a shared 3D space and thus hinders gestural communication [1]. Just as in reality, one must walk over to the person who indicates a point of interest to see what he/she is referring to. This however may interfere with social protocols. We assumed that being in such close proximity to one another can make the users feel uncomfortable.

For video-based tele-collaboration Chastine and Zhu suggested occlusion-compensating visualization techniques as an alternative solution [7]. However, the suitability of special visualization techniques and the corresponding impact on mutual communication and collaboration has not been studied yet.

2.3. Proxemics

The extent of open space a person needs surrounding him or her depends on several factors, including physical ones such as temperature, lighting and noise. But one's culture and social relations are also encoded in terms of space. Edward T. Hall coined the term proxemics [17] for "the interrelated observations and theories of man's use of space as a specialized elaboration of culture". Proxemics deal with social and personal space and man's perception of it.

In "The Hidden Dimension" [17], Hall defines four classes of interpersonal distances and their respective meaning in regards to social relations. All four are further subdivided into their respective close and far phases: *intimate distance* (0 cm - 5 cm - 46 cm); *personal distance* (46 cm - 76 cm - 120 cm); *social distance* (1.2 m - 2.1 m - 3.7 m); and *public distance* (3.7 m - 7.6 m - more). Hall derived these measurements from experiments and interviews he conducted with adult US citizens. Since the measures mainly depend on culture and perceptional channels involved in the communication among one another, they also serve as rough approximations for interpersonal distances in other regions of western culture.

Intimate distance involves touch and olfaction. Visual perception becomes distorted. It occurs only in certain situations such as "wrestling or making love". Otherwise, people generally try to avoid such closeness. *Personal distance* is mostly observed between family members, partners and close friends. The distinction between the close and the far phase of personal distance corresponds to one's arm reach at approximately 76 cm. In more formal relations among acquaintances (e.g. in collaborative work settings), people tend to maintain a *social distance*. Hall describes the close phase of *social distance* (up to 2.1 m) as the generally observed situation in collaborative work settings. He also notes that important people often try to keep their subordinates at this far phase. *Public distance* can be observed in settings like public speeches. It is not adequate for most kinds of collaboration and therefore, not relevant to our studies.

Proxemic behavior can also be observed in completely virtual environments. Even though those do not feature intimate sensations like touch or olfaction, it has been observed, that people tend to respect the private space around avatars as if those were real people [14, 18, 4, 26]. Wilcox et al [26] could even measure the discomfort of people when being confronted with an avatar intruding their personal distance zone - although at a lower level as compared to facing real people.

All studies in that regard focused on direct interaction with avatars in face-to-face situations. It is not clear whether these findings hold true for situations where avatars stand side by side while interacting with additional objects at a shared virtual place. In fact, earlier research on remote assistance systems suggest the contrary. Chastine et al. [8] reported that users appreciate the advantages of sharing virtually the same viewpoint even if this involves their view being partially occluded by a semi-transparent avatar representation. Obviously, an avatar does not provide the same level of co-presence as a real person. So, the sensation of a spatial conflict with such a merely graphical entity is also limited. Blascovich et al. observed that peoples reactions to avoid collision with an avatar running over them was mostly limited to only leaning away [4].

3. Facilitating Multi-User Pointing with Show-Through Techniques

Whenever a group of people is inspecting a complex 3D scene, interpersonal occlusion is a frequently occurring issue. We propose *show-through* techniques to improve the gestural communication of people dealing with such problems in multi-user VR setups. As a sample application, we refer to the design review of a car's engine compartment. Following the design space proposed by Elmqvist and Tsigas [13], we defined the constraints for appropriate techniques to handle interpersonal occlusion issues:

- **Primary Purpose** : We aim to improve gestural communication between users by facilitating the discovery of occluded objects if one is trying to show them to others.
- **Disambiguation Strength** : We want to support occlusion handling for objects that are strongly interacting with other objects in the virtual environment. This includes enabling the visibility of objects that are enclosed in others.
- **Depth Cues** : Depth cues ought to be maintained as far as possible in order to best support the users' spatial perception.

- View Paradigm : Since our primary purpose is to improve interpersonal communication, the notion of a shared 3D environment must not be destroyed. Furthermore, we argue that target objects ought to be seen embedded in the shared 3D space to make sense of pointing gestures and to better understand the spatial layout of the scene. Thus, we do not consider solving the occlusion issue by providing multiple viewports to individual users.
- **Interaction Model** : Techniques for handling interpersonal occlusions must implicitly be triggered by a user pointing at certain objects in the scene. However, the resulting changes are applied to the view of others. Thus, techniques to handle interpersonal occlusions can be considered as *actively* triggered by one user (who does not recieve visual feedback), while *passively* perceived by others.
- **Target Invariances** : For the collaborative inspection of 3D graphics it is generally very important to *preserve the location, the geometry and the appearance* of target objects. Otherwise users would perceive different objects and, thus, communication regarding the presented 3D environment would be hindered.

Regarding those properties, Elmqvist and Tsigas also classify existing occlusion management techniques in five categories: *Volumetric Probes, Projection Distorters, Virtual X-Ray, Tour Planners and Multiple Views. Virtual X-Ray* fulfills nearly all of our requirements better than other techniques and only in terms of provided depth cues *Multiple Views, Tour Planners and Volumetric Probes* may offer better performance. However they have severe drawbacks with respect to the other dimensions in the design space of occlusion management techniques. *Multiple Viewports* can provide an additional non-occluded view at a target object, but this approach does not support its correct localization, which is important for the collaborative inspection of a 3D scene. *Tour Planner* refers to techniques that move the virtual viewpoint of users in order to gather a non-occluded vision at target objects. This approach is not adequate for multi-user VR applications considering that it would destroy the notion of a shared 3D environment. Using *Volumetric Probes*, users can move occluding objects aside, but this requires quite a bit of effort. It takes time to manipulate objects and as the layout of the scene is changed, users lose important information about the relative placement of objects.

Virtual X-Ray techniques can solve visibility issues in that occluding objects are removed or rendered transparently [6, 9, 10, 12]. In contrast to other approaches, such "see-through" techniques can solve occlusion issues while preserving the layout of the scene as well as the coherence of a virtual environment which is shared by multiple users. To facilitate collaborative inspections of a virtual 3D scene, *Virtual X-Ray* techniques ensure for all users that the object referenced by one user is always showing through. We therefore suggest using the term "show-through" techniques for this particular application of the *Virtual X-Ray*.


3.1. Implementation

We implemented two show-through techniques (see Figure 2) with different visualization parameters: *Cutaway* and *Transparency*. In both cases, we define a cutting volume stretching from a user's viewing position to the indicated parts of the scene. All fragments of graphics objects that fall within that volume are either removed completely or displayed semi-transparently.

The implementation of both show-through techniques is largely similar. First, a volume containing the selected object as well as both eyes of the user, is computed. For simplification, we constrained the volume to the smallest possible cylindrical shape. In our study, we were only considering the mutual presentation of simple, sphere-like objects. The axis of the cylinder is defined by the center of the object and the center between the user's eyes. For the description of a more general approach refer to previous work of Burns and Finkelstein [6].

Once the cutting volume is defined, the fragments falling inside that area can be determined and their appearance can be transformed accordingly. For the *Cutaway* approach, all fragments inside the cutting volume are discarded using a fragment shader. For the *Transparency* approach, alpha values of each fragment are modified, taking into account the distance to the axis of the cylinder. Occluding objects were only sorted in depth on a per-object basis. For the engine compartment of our car model, the transparency effect was correct for most viewpoints. In a different scenario, however, sorting on a per-triangle basis might be required [12].

The lightweight implementation of the proposed show-through techniques introduced a negligible impact on rendering performance. The most time-consuming process of our sample application was the general graphics rendering for two stereoscopic image pairs. The application was running at around 40 fps.



(a) The Cutaway technique.

(b) The Transparency technique.

Figure 2: Show-through techniques can improve target discovery by completely or partially removing the occluding environment.

4. An Evaluation of Show-Through Techniques for Co-located Collaboration

We designed a two-user pointing task to analyze the usability aspects of the proposed show-through techniques in a co-located setup. The experimental task was designed to investigate user performance regarding the identification of indicated targets in a dense 3D environment and the memorization of their respective locations. Both show-through *techniques (Cutaway* and *Transparency)* were compared to a baseline condition (*Baseline*) in which users had to obtain adequate viewpoints by walking around to see the otherwise occluded objects. In addition to these pure performance measures, we studied the impact of our visualization techniques on the users' behavior in such a collaborative work setting. We were interested to see whether users could benefit from the proposed show-through techniques in terms of maintaining more comfortable distances to each other without decreasing the efficiency of their collaborative interaction.

The experimental task we implemented for our studies refers to a collaborative design review in the automotive industry, where variations of a design are evaluated by a group of experts. Showing certain features of the model to colleagues is a frequently occurring subtask in such collaborative work settings. Multi-user VR systems are a promising technology to facilitate this as they enable immediate information exchange about features in a shared 3D environment. Following the situation of a design review as a reference, we presented the engine compartment of a VW Golf in its original size on a multi-view projection screen (see Figure 4). Our experimental system supported two tracked users that could individually walk around the virtual model to observe it from different viewpoints. The perceived stereoscopic view was always corresponding to the users' respective viewing position. Thus, the model was perceived to remain at a fixed location in the shared environment while users were walking around it. The 3D model was tilted about 40° in order to provide users with a good overview that is similar to the visual experience in the real world where people look from above at a car's engine compartment.

We assigned different tasks to the two involved users of our multi-user system: the experimenter (hereinafter referred to as the *presenter*) was pointing to certain objects in the model that had to be identified and located by a second user, the *observer*. The role of the *presenter* was always assumed by one of the authors. For the role of the observer, we invited volunteers to analyze how show-through techniques would affect their ability to identify, locate and memorize the indicated objects and also their behavior in terms of proxemics (see section 2.3). Abstract 3D geometries that were placed at 15 predefined positions in the model served as target objects for presentation and identification (see Figure 3). Therefore, all target objects were of the same size. We decided to use abstract target objects that had no semantic relation to the model in order to to minimize the potential bias from different levels of knowledge users may have about the structure of a car's engine compartment. Only one target objects. Two different investigators were alternately running the experiments. We made sure to fulfill the role of the *presenter* in compliance with a strictly defined storyboard to minimize the influence of personality. Additionally, we prevented the

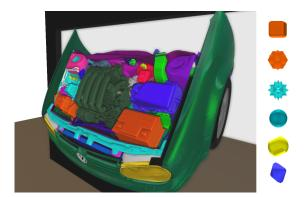


Figure 3: Left, engine model used for the user study, the black frame represents the borders of the real screen. Right, during the test participants had to discover and point to six synthetic targets (not in same scale as the engine model).

presenter to search for the next target object in line by providing a visual localization aid. The high quality of the shutter elements we used in our setup effectively prevented these hints being seen by the *observer*.

Correspondingly to the different roles of the *presenter* and the *observer*, each *trial* also consisted of two phases. During the presentation phase, the *presenter* was pointing to three target objects in a row, while always waiting until the *observer* confirmed that he had located the respective object in the scene. In the following retrieval phase, the *observer* was asked to prove that he had memorized the three objects and their location by pointing to them in the same sequence as they were presented. In both show-through conditions, *X-Ray* vision facilitated the identification of presented objects for the observer, but only during the presentation phase. In the following retrieval phase, users had to rely on the information they gathered in the presentation phase to once again find the three objects in the scene.

During the experiments, different types of data were recorded. Primarily, we logged discovery time during the presentation phase and the time required for the retrieval of target objects. The logged discovery time did not include the time required by the *presenter* to approach the next target object. Instead, only the time that the presenter was pointing at it until the *observer* confirmed that he could localize it, was recorded. Additionally, we logged the users' (head) positions throughout the experiments. This enabled us to sum up the *covered distance* of the participants during the presentation phase as well as to track the distance both users maintained from each other during the experiment.

4.1. Experimental Setup

The experiments were conducted on a projection based two-user VR setup (see Figure 4). The system is built on time-multiplexing of individual views using LC-shutter technology as described in [15]. The users were required to wear tracked shutter glasses. We used custom made double-cell shutter glasses sizing 65 mm in width and 45 mm in height for the shutter glasses. Square 80 mm shutters were mounted in front of the projectors. While single LC-shutter elements provide a contrast ratio ranging from 1000:1 to 5000:1 between the open and the closed state, we achieved a contrast ratio of 25000:1 with our double-cell approach. As a result, absolutely no crosstalk between the views of both users was perceptible.

The physical dimensions of the projection screen were 3 m in width and 2 m in height with a resolution of 1800 px \times 1200 px. The tracked workspace, wherein people could walk around to examine and gather information about the scenery from different angles, covered an area of approximately 4 m by 4 m. Note that these spatial constraints of the operational environment also affect the users' behavior in terms of proxemics.

The visual stimuli were presented at a stereo depth range of ± 0.8 m from the projection screen (see Figure 3). The target objects inside the simulated engine compartment were situated in places which were hidden from most possible viewing positions (e.g. behind the engine block). Without using show-through techniques, the observer could not directly see them.



Figure 4: Our projection-based two-user setup displayed superimposed stereo perspectives on the screen.

4.2. Participants

Twenty-four paid users, aged between 19 and 31, participated in the study. All of them were students of varying disciplines ranging from engineering to computer science and to design and humanities. Seventeen participants had prior experience with VR applications while 7 did not. We organized the experiments as a competition so that the three participants with the shortest retrieval times of targets, won a ticket to the movies. Note that the differences regarding social hierarchies between presenter (research assistant) and participant (students), were not that distinctive as they certainly are within formal presentations held for an executive committee.

4.3. Design and Hypotheses

Each participant of our study was involved in two successive experiments. First, we compared the target retrieval performance and the learning progress of user groups that were operating with different occlusion management *techniques* (*Baseline, Cutaway, Transparency*). Thereafter, we introduced each user to the two other conditions they had not been exposed to during the first experiment. Another set of trials was performed with each *technique* condition in order to analyze user behavior with different *techniques* and to provide a basis for the users' subjective ratings. We expected stronger effects of learning the task than that of *techniques*. Therefore, *technique* was compared between-subjects with repetitive *blocks* (five subsequent trials) as a within-subjects variable. Each user group consisted of 8 people. Before the experiment started, users were given written descriptions of the task including the advice to strive for the best possible target retrieval performance, and the hint that the sequence of target object was repeated during each *block*. We provided a short training session to make sure users understood the task, the respective occlusion management *technique* they were assigned to and also that they could effectively handle the involved interaction techniques (e. g. head tracking, ray selection). We trained the interaction procedure of our experiment using a special sequence of six target objects which did not occur during the recorded trials.

The following recorded *trials* also consisted of the presentation of three subsequent target objects that had to be found by the *observer*. Five different *trials*, with unique object locations, were performed during one *block*. The combination resulted in 15 different target locations inside the engine compartment which were repeated in three subsequent *blocks*. In total, 15 *trials* were performed by each user. Participants were encouraged to take breaks between *blocks* to minimize fatigue.

The dependent variables for the first experiment were: the *discovery time* (time during which targets were shown by the *presenter* until the confirmation that the *observer* localized them); the *retrieval time* (duration of the retrieval phase); and the *covered distance* during the discovery phase. The independent variables were the occlusion management *technique* and *block*.

We expected users to learn the task sequence rapidly, and thereby successively optimizing the effectiveness of their operations. We also assumed that they needed to move less when show-through *techniques* were applied. We reasoned that this could enhance the discovery phase by reducing *discovery times*. However, the reduced movement in the scene's surroundings and the unfamiliar visual appearance of objects that show through other geometries can also have a negative impact on the users' spatial understanding of the scene and thus affect *retrieval times*. From these considerations, we derived the following hypotheses about the results of the first experiment:

- H1.1 : Decreasing mean of *discovery time* over successive *blocks*.
- H1.2 : Decreasing mean of retrieval time over successive blocks.
- H1.3 : Decreasing mean of *covered distance* over successive *blocks*.
- H1.4: Larger mean of *covered distance* in the *Baseline* condition as compared to both show-through *techniques*.
- H1.5 : Larger mean of *discovery times* in the *Baseline* condition as compared to both of the other *techniques*.
- H1.6: Larger mean of *retrieval times* in both show-through conditions as compared to the *Baseline* condition.

During a break of approximately 15 minutes users were asked to provide information about their age and gender, as well as previous experience with VR-systems. Using a short questionnaire, we checked whether any particular problems were experienced during the experiments.

In a second experiment we wanted to compare the three occlusion management *techniques* within subjects. We assumed that after having gained experience during the first experiment, users would have acquired a robust cognitive model, meaning that they were well trained with the task procedure. Thus, we estimated expert performance, in that effects of further learning would be negligible. However, since users were trained with only one of the *techniques*, we refrained from comparing task performance within subjects. Instead, we focused on subjective preference of users and user behavior in terms of proxemics.

We logged the distance between users as recorded during the presentation phase of each trial. As in the first study, the experimenters performed the role of the *presenter*, making sure to follow a strict storyboard in order to avoid biasing the distance data.

We conducted three additional *blocks* in that second experiment conforming to those from the first one – aside from this, users were now testing other occlusion management *technique* in each *block*. The order of the *techniques* was balanced among the 24 test subjects.

After having completed three *blocks* with different *technique* conditions, we asked users to score *techniques* on a 5 point Likert scale in the parameters of *spatial understanding* (how *techniques* support gathering information about the position of target objects in the scene), *collaboration* (how *techniques* support interpersonal communication about the scene) and *comfort* (the perceived comfort while interacting in presence of different occlusion management *techniques*).

Without the use of visual aids, close proximity to the *presenter* is generally required in order to see an indicated object. Our proposed show-through techniques, instead, enable to observe indicated objects in the scene from every viewpoint that the operational environment permits. Following the findings of Hall [17], we assumed that users would tend to remain in the close phase of social distance rather than in closer proximity. The size of the operational environment, however, hardly allowed users to interact with the virtual scene, while remaining in social distance to each other. Nevertheless, we expected much shorter average distances between users in the *Baseline* condition as compared to both show-through *techniques*. Consequently, we estimated a user preference for show-through *techniques* with respect to *comfort*. Regarding *spatial understanding* we felt that the localization of objects in the scene was cognitively more difficult in cases in which they are only perceived as showing-through other geometries than if an appropriate viewpoint has to be obtained by walking around the virtual scene. We therefore expected the best scores for the *Baseline* condition in the domain of *spatial understanding*. On the other hand, since show-through techniques allow users to see indicated objects from other perspectives than that of the *presenter*, the pure amount of information that can be gathered as a group of users is considerably increased. We assumed that users would consider this advantage when scoring *techniques* in the domain of *collaboration*. In summary, we noted the following hypotheses regarding the results of the second experiment:

- H2.1 : In average, larger *distances* will be kept between users in both show-through *techniques* as compared to the *Baseline* condition.
- H2.2 : Strong user preference for both show-through techniques in the domain of comfort.
- H2.3 : Lower subjective ratings for both show-through *techniques* as compared to the *Baseline* condition in the domain of *spatial understanding*.
- H2.4 : Stronger user preference for both show-through *techniques* in the domain of *collaboration*.

4.4. Results and Discussion

4.4.1. User Performance

Performance data from the first experiment was collapsed and entered into a one-factor (*technique*) between subjects ANOVA considering *block* as a within-subjects variable. For all post-hoc comparisons, Bonferroni adjustment for α was applied.

Regarding discovery time (see Figure 5 left), we found a significant effect of block (p < 0.001; F = 29.36). Post-hoc tests revealed that all differences between the successive three blocks were significant (all p < 0.05). This confirms H1.1, stating that learning would have a significant effect on the time required to find target objects. No significant differences could be found for technique. Thus, we had to reject H1.5. In contradiction to that, we were expecting longer confirmation times in the Baseline condition. During the experiment, we observed users developing appropriate strategies for efficient interaction under different technique conditions. In the Baseline condition, users generally followed the presenter to ensure a similar point of view, whereas they rarely changed their position when show-trough techniques were enabled. Therefore, users were able to localize indicated target objects in a comparable time for all techniques.

With respect to the *covered distance* (see Figure 5 right), we found significant effects for *block* (p < 0.001; F = 18.15). Post-hoc comparisons revealed significant differences between all three *block* conditions (all p < 0.05). This confirms H1.3, stating that learning the task would allow users to minimize the required physical action. Additionally, significant effects were found for *technique* (p < 0.05; F = 9.04). Post-hoc comparisons revealed that in the *Baseline* condition users moved significantly more than in both other conditions (p < 0.001). This result confirms H1.4. Without making use of show-through techniques, people are required to adapt their viewing position more often. Between both show-through techniques, we found no significant differences.

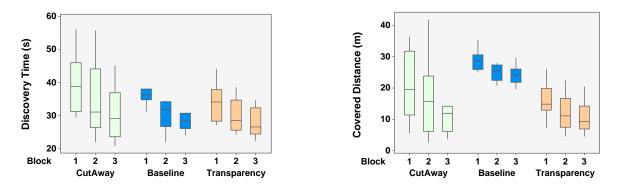


Figure 5: Boxplots of *discovery time* (left) and the corresponding *covered distance* (right) during the first experiment. We can clearly see the learning effect over *blocks*, and also how users were required to move more if they were not provided with show-through *techniques*.

Retrieval time was only affected by block (p < 0.001; F = 43.92). Therefore, we can confirm H1.2, stating that learning the task would allow users to improve upon the rapidity of target retrieval. No significant effect of *technique* on *retrieval time* was found. We thus reject H1.6. We were assuming that the time required to retrieve target objects is strongly affected by the spatial knowledge the users were able to gather beforehand. As we cannot find an effect

of *technique* on *retrieval times*, we argue that the three tested occlusion handling *techniques* can comparably well support the users' spatial perception of objects within the 3D scene.

Overall, the results of the first experiment indicate that all tested occlusion management *techniques* allow for comparable user performance, not only in terms of fundamental task efficiency, but also with respect to supporting the users' learning progress. Regarding the required *distance covered* to localize indicated targets, we found significant benefits for both show-through *techniques*.

4.4.2. Proxemics

In the second experiment we analyzed the users mutual distance during the presentation phase. We compared the techniques between subjects because we expected the training during the first experiment to have an important impact at the users interaction. As such we were only considering data from those users, that were well trained with the respective *technique*.

Since the length of trials varied, we first normalized the distribution of distances to obtain the relative frequency of distance ranges during the experiments. Figure 6 shows a plot of the normalized frequencies at which distances occurred during different *technique* conditions. For all *techniques* this distribution fits accurately to a normal distribution (Anderson-Darling normality test: p < 0.005).

It is apparent in these graphs that show-through *techniques* allowed users to maintain larger distances. In the *Baseline* condition, instead, users were crowding each other, frequently ending up at intimate distances, sometimes even bumping into each other. Note that the position of the user was taken from the center between their eyes. So, at distances $\sim 40cm$ their shoulders were touching. Distance values under $\sim 20cm$ would mean that their heads were colliding.

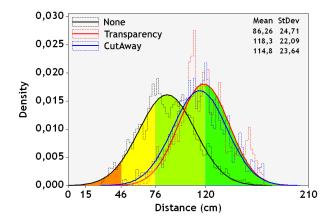


Figure 6: The distance kept between users in relation to the applied occlusion-handling *technique*. Dashed outlines represents the histogram of logged distances, shaded areas represent the "distances in man" as defined by E.T.Hall [17].

We observe that in all conditions users kept about half of the time in the far phase of the personal distance. With show-through *techniques* applied, the other half of the time was spent in the close phase of the social distance. According to Hall [17] this is generally the preferred distance in collaborative work settings as simulated in our study. Thus, we assume, that distances between users would still be larger, if not affected by the following limitations of our display setup:

- Our working space was only about 3 meter wide, which clearly limited the maximum distance among users.
- The eye-wear used in the experiment consisted of relatively large shutter glasses, but still they limited the users' field of view. Particularly, peripheral vision of users was affected and as such that the subconscious attention to changes in the surrounding environment, e.g., colleagues approaching from beside, was impaired.

• There was barely any social hierarchy present between the *presenter* (Ph.D Student) and *observer* (students). In a real world setting this would be different. Recall that the more important somebody is, the larger the distances kept to others generally are.

However, in absence of show-through *techniques* users kept a lot more time in the close phase of the personal distance and, what is probably even more important, they could not avoid intruding frequently into the other's intimate distance. (see Table 1 for exact values).

Zone	Phase	Baseline	Transparency	Cutaway
Intimate	Close	0.16%	0.00%	0.00%
Intimate	Far	5.10%	0.05%	0.18%
Personal	Close	28.46%	2.76%	5.05%
Personal	Far	57.59%	49.59%	53.09%
Social	Close	8.69%	47.60%	41.68%

Table 1: Average time spent at distinct zones of interpersonal distances (see [17]) when operating with different *techniques*.

For a statistical evaluation, we collapsed the data and entered it into a one-factor (*technique*) between subjects ANOVA. We found a significant effect of *technique* on *distance* (F = 21.01, p < .001). This effect stems again only from differences between the *Baseline* condition and both show-through *techniques*. Between the latter two, no significant difference could be found.

We expect that if users would have had more space available, they would also have kept larger distances between the *presenter* and the *observer*, while increasing the size of the operational environment would not have had much effect on the distance observations in the *Baseline* condition.

4.4.3. Subjective Ratings

Subjective ratings reveal a significant user preference for the *Cutaway* and *Transparency* conditions in terms of comfort. The *Friedman Rank Test* revealed significant differences among conditions (p < 0.001) with *Baseline* as the bottom line, which confirms H2.2. Show-through techniques allow users to keep more comfortable distances between each other. Also, less viewpoint motion is required since even otherwise occluded geometry can be seen. In the domain of spatial understanding, we could not find significant differences among techniques. Thus, we had to reject H2.3. It appears as if users were very confident about their ability to gather spatial knowledge in the virtual environment independently from the used occlusion handling technique.

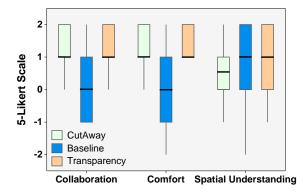


Figure 7: Subjective comparison of the three conditions, in terms of collaboration, comfort and spatial understanding of the model.



Figure 8: The test setup used in the second experiment. Both users were sharing the same virtual environment consisting of a car's engine compartment. They were operating on two different systems standing in close proximity, but not allowing direct visual contact. The *presenter* was using a smaller screen (left side) then the *observer* (right side).

In the domain of collaboration support we have found significant differences among the subjective ratings of *techniques* (p < 0.001). Again, the *Baseline* condition received the lowest score from users which confirms H2.4. Though our experimental task did not require much collaborative interaction but rather only fundamental information exchange, users seemed to predict further benefits for collaborative interaction from show-through techniques.

5. An Evaluation of Show-Through Techniques in a Remote Collaboration Scenario

Co-located collaboration in immersive virtual environments is still a rather exotic situation. Few VR setups provide the means for appropriately displaying individual views to multiple users. With ever more capable computer and display hardware we expect the number of such facilities to grow rapidly - and thus also the relevance of corresponding interaction techniques. Nevertheless, most of today's VR setups that support interaction of multiple users relate to remote collaboration. Commonly such systems even consist of very different hardware setups at each location. We were interested whether show-through techniques can improve collaborative design reviews in that context too. To analyze this we conducted another experiment in correspondence to the first one, but in a remote setting.

5.1. Experimental Setup

Two projection-based VR displays were used in the experiment (see Figure 8). Both offered passive stereo viewing and head tracking. The larger one of both screens was 2.5m wide and 2m high with a resolution of 1024px x 768px. The second projection system was smaller (1.2m wide, 90cm high) but offered the same image resolution. In both systems the center of the screen was roughly at the same height so that both allowed users to stand in front of the screen while interacting. As in the co-located study the experimenter took the role of the *presenter*. The participants of the experiment who were assigned to the role of the *observer*, always operated at the larger screen. Users were able to talk freely to each other but had no visual contact.

The layout and presentation of the engine model at the *observer*'s system was the same as in the co-located setup. By keeping the same size of the virtual engine, we made sure the participants would experience the same occlusion issues and need similar movements to locate the referenced target objects as in the previous study. For the smaller system used by the *presenter* the environment had to be scaled down by a factor of two.

The head and hand position of the *presenter* were visualized on the *oberserver*'s system with simplified graphical representations at real size. So, the *observer* was not affected by the scaling, besides that the movement of the *presenter*'s avatar through the shared virtual space was twice as fast as in reality. This may indeed further complicate following the *presenter*'s activities and thus reduce mutual awareness. Considering that heterogeneous facilities are common in remote collaboration, we accepted it as another controlled factor for all conditions of this study. Our aim was not to identify the factors contributing to mutual awareness in remote collaboration but to analyze the impact of show-through techniques on referential awareness and user behavior in such settings.

As mentioned earlier, referential awareness in remote collaboration can be improved when all participants share one virtual viewing position [8, 21]. While this is a sensible approach for training and remote guidance, it would largely limit the benefits of collaboration in the realm of visual analysis: different viewpoints and individual navigation through the data. Thus, we did not include this option in our studies.

5.2. Participants

Ten unpaid users, aged between 22 and 35, participated in the study. Two participants had prior experience with VR applications while eight did not. As in the first study there were no apparent social hierarchies between experimenter in the role of the *presenter* and the observing participants.

5.3. Design and Hypotheses

Since we obtained similar results with both types of show-through, we considered only the *Transparency* condition in this study. We believe this type of visualization is the better solution in most cases. So, the independent variables we tested within-subjects were *technique* (*Baseline* and *Transparency*) and *trial* (1,2 and 3). The test was subdivided into two blocks, one per *technique* condition, each consisting of three trials. To minimize learning effects, the *order* of the two blocks was balanced. The *order* was tested as between-subjects. Before each recorded block a short training session was provided to make sure users understood the task and the respective visualization.

We considered the same dependent variables as in the earlier study: *discovery time*, *retrieval time* and *distance covered*. Also, we were again recording mutual distances. At the end of the experiment the users where asked to provide subjective ratings on a 7 point Likert scale.

The results of the earlier experiments have shown that enabling adherence to socially accepted proxemic behavior is the main benefit of show-through techniques in a co-located scenario. Also we found that the observer's effort to follow a presenting colleague can be minimized importantly. Regarding the known acceptance of shared viewpoints in remote setups (see [8, 21]) we did not expected proxemics to be a relevant issue here. We therefore only expected small differences in mutual distances that would result from the minimized motion effort of the observer when taking advantage of show-through techniques.

Recall that for the co-located setup we hypothesized that users would require more time for discovering referenced objects; the results did not support this assumption. Instead we observed that participants simply followed the *presenter* continuously in order to have always an appropriate viewpoint to see the target objects. The remote setup provides much less awareness of the *presenter*'s position. In fact, an avatar to a lateral side of oneself can hardly be seen within the limited field of view of a single projection screen. Thus, the approach of continuous pursuit should be much more difficult. We expected to verify this in terms of longer discovery times for the *Baseline* condition.

In summary we made the following hypotheses:

- H3.1 : Decreasing mean of *discovery time* over trials.
- H3.2 : Larger mean of *discovery time* in the *Baseline* condition versus *Transparency*.
- H3.3 : Decreasing mean of *retrieval time* over successive trials.
- H3.4 : Larger mean of *covered distance* in the *Baseline* condition as compared to *Transparency*.
- H3.5 : Decreasing mean of *covered distance* over successive trials.
- H3.6 : No adherence to proxemic behavior as known from the real world.
- H3.7 : User preference for the *Transparency* condition.

5.4. Results and Discussion

5.4.1. Performance Measures

Performance data was collapsed and evaluated using ANOVA with *technique* and *trial* as within-subjects variables and order of condition as a variable between-subjects (*order*). In contrast to the study in the co-located setup we found that show-through techniques can in fact have an impact on task performance. Regarding *discovery time* we found significant effects of training as represented by the independent variable *trial* (F = 65.48; p < 0.001). The longer users were operating the task the better became their performance. This verifies H3.1. The predicted effect of *technique* (H3.2) could also be proven (F = 28.82; p < 0.001). We believe the latter result demonstrates higher referential awareness with show-through techniques. Since immediate visibility of the referenced object is the most direct advantage of show-through techniques we had a similar hypothesis when studying user performance in the colocated setup (see. H1.5), but it had to be rejected. We observed that users simply followed the *presenter* continuously to ensure for always having the best possible viewing condition. This strategy could not easily be adopted in the remote setup since the *presenter* was not physically present and the avatar to one's side could hardly be seen on the screen. Furthermore, referential gestures are more difficult to understand when the position of the presenter is unclear.

A significant interaction effect of *technique* with *order* was obtained (F = 51.04; p < 0.001). We observed that the mentioned advantages of show-through only become apparent for the group that started without that visualization aid (see Figure 9 left). Our interpretation of this result is that the 3D visualization of the pointing ray in fact provides sufficient awareness about its origin and the referred location in the 3D scene. It is just slightly more difficult to understand these cues than simply following the *presenter*. After having performed a few discovery tasks in the remote setup, participants sufficed with the pointing ray to find the referred target object and thus cannot further benefit from show-through techniques.

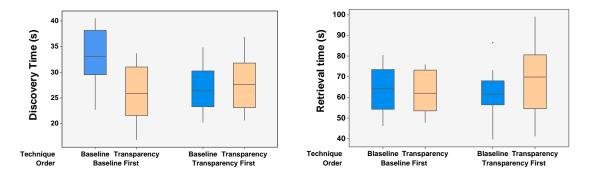


Figure 9: Boxplots of *discovery time* (left) and *retrieval time* (right) taking into account the sequence of applied *technique* conditions. We observe that participants starting with the *Baseline* condition needed more time to discover targets with show-through disabled. Participants that started with the *Transparency* condition instead, needed more time for object retrieval when using the visualization aid.

For retrieval time, the time required to reselect the three targets, we found a significant effect for trial (F = 7.66; p < 0.005). This obvious effect of training validates H3.3. Also we found a significant interaction of technique with order (F = 15.78; p < 0.005). While retrieval times were comparable in all other conditions, users who started the experiment with transparency enabled performed worse in that condition (see Figure 9 right). Facilitating the discovery of objects in the scene can apparently discourage users from memorizing the spatial layout. Though initially we were concerned about this possible issue, we could not find any such indication when analyzing user performance in the co-located setup. Now, in the results of this follow up study we did. We suggest that awareness about the presenter's co-located activities compensated for this effect in the earlier study. Also, we did not find the retrieval performance of users who started in the Baseline condition to be affected by using show-through. This demonstrates that show-through techniques do not necessarily hamper the spatial understanding of a 3D scene, but simplifying the discovery task allows users' to be less attentive.

The decreased demand for the users' engagement becomes apparent in the results for *covered distance*. As in the co-located setting observers moved significantly less with show-through enabled (F = 33.10; p < 0.001). This

result validates H3.4. As hypothesized (H3.5) we also observe the users' motion effort to become significantly more effective over successive *trials* (F = 11.55; p < 0.001).

5.4.2. Proxemics

The pointing ray of the other user was pretty much all they perceived as an indicator of each other's position in the shared virtual space. Direct verbal communication between *observer* and *presenter* provided further awareness of the physical distance between both. We found the purely virtual closeness not disturbing and thus we did not expect proxemic behavior as in a physically shared space. As stated in H3.6 we assumed that users would largely ignore their distance to the co-present avatar.

Our records of interpersonal distance in the shared virtual environment prove this assumption to be true. We observed close mutual distances (see Table 2 for exact values). Average distances of 57.76cm in the Baseline condition and 70.63cm in the Transparency condition were even smaller than those measured earlier in the co-located setup without support of show-through techniques. Such close proximity is also a result of the small sized display setups in the remote condition. Screen widths of 1.2m and 2.5m respectively would hardly allow for two co-located users interacting at comfortable distance to each other. However, we have not observed any attempts of our participants to avoid collisions with the other user's avatar. Also when asked about their sense of co-presence and comfort during the experiments nobody complained about the other's avatar intruding their personal space.

We conclude that mutual awareness is highly decreased in remote collaboration setups and thus proxemics are not an issue. Instead, the lack of mutual awareness may hinder direct communication. Show through techniques can improve this situation with increased referential awareness as reported above.

Zone	Phase	Baseline	Transparency
Intimate	Close	7.71%	4.36%
Intimate	Far	26.01%	17.41%
Personal	Close	36.13%	34.98%
Personal	Far	27.53%	37.07%
Social	Close	2.62%	6.18%

Table 2: Average time spent at distinct zones of interpersonal distances during the second user study.

5.4.3. Subjective Ratings

For neither of both conditions users reported any difficulties to perform the task. Subjective ratings regarding *collaboration, comfort* and *spatial understanding* were also quite similar for both conditions (cf. Figure 10). No statistically significant difference could be found. Thus we had to reject H3.7 although users informally reported their appreciation for show-through techniques facilitating the discovery of referred objects.

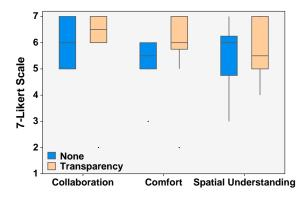


Figure 10: Subjective ratings of collaboration quality, comfort and spatial understanding in the remote setup.

6. Conclusion and Future Work

In this paper we propose the use of show-through techniques for dealing with inter-user occlusion problems in multi-user virtual reality systems. Advantages of this novel interaction technique were demonstrated both in co-located as well as distributed collaboration scenarios.

In the co-located setting, show-though reduced the number of cases in which users needed to get very close or even bump into each other. Our findings also showed that they can maintain a socially convenient distance for most of the time while moving much less than without applying these techniques. Since spatial understanding of the scene did not seem severely affected by our techniques, users made use of them to conform to social protocols as much as possible.

In the distributed setup, instead, users mostly disregarded their proximity to the avatar of a remote collaborator. Here, we observed positive effects on referential awareness. Show-through was shown to ease the identification of selected objects. On the other hand, the results suggest that the visualization aid can negatively affect the users' ability to memorize corresponding locations. Show-through renders indicated objects immediately visible. Thereby it allows users to acknowledge discovery without gathering enough spatial knowledge about the objects. Overall, our results also prove that this is not necessarily the case. It seems to depend on the user's engagement in gathering the respective information.

In the co-located setup we also compared two different implementations of show-through techniques. Significant differences were not obtained, neither in the task performance measures nor in subjective ratings regarding collaboration and comfort. Nevertheless, users rated the transparency technique better in terms of spatial understanding. We assume that this can be explained with the better preservation of depth cues through transparency than in case of rigorous cut-aways. The development and more detailed evaluation of multi-user interaction techniques that improve the trade-off between mutual information exchange, visual complexity and visual reliability of the belabored geometrical model remains to be an exciting research topic for future work.

In our work, we involved only two users with distinct roles – the presenter and the observer. However, in real life these roles change and users are taking turns at showing and observing, which needs to be supported appropriately. Furthermore, with show-through techniques, the observer sees a different perspective of the object being pointed to than the presenter, which can prove to be a limitation in certain situations. Often, for example, more than two people are involved in a collaborative discussion of a design scenario. The questions are if our techniques are similarly effective in such cases, how do they scale, and how do they handle situations wherein more than one person is pointing? One issue already became apparent: the size of the display needs to be appropriate with regards to the number of users involved. A three-meter wide display allows at most two users to maintain a comfortable distance to each other.

By decreasing referential ambiguity, show-through techniques are particularly beneficial for the *presenter* as he or she does not need to worry if an object is occluded from the *observer*'s point of view. In physical reality or when VR-systems offer only corresponding reality-based interfaces, showing objects is not always straight forward. One needs to consider the viewing position of observers. In cluttered 3D environments we experience an important difference between pointing or actually showing something. Pointing does not necessarily mean that the observer is seeing the indicated feature. Instead, pointing to an object often implies for colleagues to move around in order to arrive at an appropriate view position. Showing, on the other hand, often involves the effort of moving something explicitly into the field of view of others. In multi-user virtual reality, show-through techniques can bridge this gap.

References

- [1] M. Agrawala, A. C. Beers, I. McDowall, B. Fröhlich, M. Bolas, and P. Hanrahan. The two-user responsive workbench: support for collaboration through individual views of a shared space. In SIGGRAPH '97: Proceedings of the 24th annual conference on Computer graphics and interactive techniques, pages 327–332, New York, NY, USA, 1997. ACM Press/Addison-Wesley Publishing Co.
- [2] V. Bayon, G. Griffiths, and J. R. Wilson. Multiple decoupled interaction: An interaction design approach for groupware interaction in co-located virtual environments. *Int. J. Hum.-Comput. Stud.*, 64(3):192–206, 2006.
- [3] M. Billinghurst, S. Baldis, E. Miller, and S. Weghorst. Shared space: Collaborative information spaces. In HCI International '97: Proceedings of the Seventh International Conference on Human-Computer Interaction-Volume 1, pages 7–10, New York, NY, USA, 1997. Elsevier Science Inc.
- [4] J. Blascovich, A. C. Beall, J. M. Loomis, J. N. Bailenson, J. N. Bailenson, and I. Neuromancer. Interpersonal distance in immersive virtual environments. *Personality and Social Psychology Bulletin*, 29:1–15, 2002.

- [5] G. Bruder, F. Steinicke, D. Valkov, and K. H. Hinrichs. Immersive virtual studio for architectural exploration. In *Proceedings of IEEE Symposium on 3D User Interfaces (3DUI) (Poster Presentation)*, pages 125–126. IEEE, IEEE Press, 2010.
- [6] M. Burns and A. Finkelstein. Adaptive cutaways for comprehensible rendering of polygonal scenes. ACM Trans. Graph., 27(5):1–7, 2008.
- [7] J. Chastine and Y. Zhu. The cost of supporting references in collaborative augmented reality. In GI '08: Proceedings of graphics interface 2008, pages 275–282. Canadian Information Processing Society, 2008.
- [8] J. W. Chastine, K. Nagel, Y. Zhu, and L. Yearsovich. Understanding the design space of referencing in collaborative augmented reality environments. In GI '07: Proceedings of Graphics Interface 2007, pages 207–214, New York, NY, USA, 2007. ACM.
- [9] C. Coffin and T. Hollerer. Interactive perspective cut-away views for general 3d scenes. In VR '06: Proceedings of the IEEE conference on Virtual Reality, page 118, 2006.
- [10] J. Diepstraten, D. Weiskopf, and T. Ertl. Transparency in interactive technical illustrations. Computer Graphics Forum, 21(3):317–325, 2002.
- [11] N. A. Dodgson. Autostereoscopic 3d displays. Computer, 38(8):31–36, 2005.
- [12] N. Elmqvist, U. Assarsson, and P. Tsigas. Employing dynamic transparency for 3d occlusion management: Design issues and evaluation. *Human-Computer Interaction –INTERACT 2007*, pages 532–545, 2008.
- [13] N. Elmqvist and P. Tsigas. A taxonomy of 3d occlusion management for visualization. IEEE Transactions on Visualization and Computer Graphics, 14(5):1095–1109, 2008.
- [14] D. Friedman, A. Steed, and M. Slater. Spatial social behavior in second life. In IVA '07: Proceedings of the 7th international conference on Intelligent Virtual Agents, pages 252–263, Berlin, Heidelberg, 2007. Springer-Verlag.
- [15] B. Fröhlich, R. Blach, O. Stefani, J. Hochstrate, J. Hoffmann, K. Klüger, and M. Bues. Implementing multi-viewer stereo displays. In WSCG (Full Papers), pages 139–146, 2005.
- [16] T. Grossman and R. Balakrishnan. Collaborative interaction with volumetric displays. In CHI '08: Proceeding of the twenty-sixth annual SIGCHI conference on Human factors in computing systems, pages 383–392, New York, NY, USA, 2008. ACM.
- [17] E. T. Hall. The Hidden Dimension. Doubleday, 1966.
- [18] P. Jeffrey. Personal space in a virtual community. In CHI '98: CHI 98 conference summary on Human factors in computing systems, pages 347–348, New York, NY, USA, 1998. ACM.
- [19] A. Jones, I. McDowall, H. Yamada, M. Bolas, and P. Debevec. Rendering for an interactive 360° light field display. In SIGGRAPH '07: ACM SIGGRAPH 2007 papers, page 40, New York, NY, USA, 2007.
- [20] K. Kiyokawa, M. Billinghurst, S. E. Hayes, A. Gupta, Y. Sannohe, and H. Kato. Communication behaviors of co-located users in collaborative ar interfaces. In *ISMAR '02: Proceedings of the 1st International Symposium on Mixed and Augmented Reality*, page 139, Washington, DC, USA, 2002. IEEE Computer Society.
- [21] R. E. Kraut, M. D. Miller, and J. Stegel. Collaboration in performance of physical tasks: effects on outcomes and communication. In CSCW '96: Proceedings of the 1996 ACM conference on Computer supported cooperative work, pages 57–66, New York, NY, USA, 1996. ACM.
- [22] M. Lucente. Interactive three-dimensional holographic displays: seeing the future in depth. SIGGRAPH Comput. Graph., 31(2):63–67, 1997.
- [23] H. Salzmann and B. Froehlich. The two-user seating buck: Enabling face-to-face discussions of novel car interface concepts. In IEEE Virtual Reality Conference 2008 (VR 2008), 8-12 March 2008, Reno, Nevada, USA, Proceedings, pages 75–82, 2008.
- [24] H. Salzmann, M. Moehring, and B. Froehlich. Virtual vs. real-world pointing in two-user scenarios. Virtual Reality Conference, IEEE, 0:127–130, 2009.
- [25] A. Simon. Usability of multiviewpoint images for spatial interaction in projection-based display systems. *IEEE Transactions on Visualization* and Computer Graphics, 13(1):26–33, 2007.
- [26] L. M. Wilcox, R. S. Allison, S. Elfassy, and C. Grelik. Personal space in virtual reality. ACM Trans. Appl. Percept., 3(4):412-428, 2006.

7. Biography

Ferran Argelaguet is a PhD student and member of the The Modeling, Visualization, Interaction and Virtual Reality Research Group at the Universitat Politècnica de Catalunya. In 2006 He received his BS in computer science from Universitat Politècnica de Catalunya. His research interests include 3D user interfaces, scientific visualization and interactive rendering.

UNIVERSITAT POLITÈCNICA DE CATALUNYA Departament de Llenguatges i Sistemes Inform?tics Campus Nord, Edif. Omega, Jordi Girona 1-3, 08034 Barcelona, Spain Telephone: +34 635864058 Fax: +34 93 413 7833 email: fargelag@lsi.upc.edu

Alexander Kulik is a PhD student with Bauhaus-Universität Weimar's Virtual Reality Systems Group. Alexander holds a Diploma degree in industrial design. He's a member of the ACM and served on the program committee of the VRST and 3D UI conferences. His main research interests are user behavior in virtual environments, users' cognitive models of tasks, and the design of appropriate interaction tools.

Virtual Reality Systems Group Faculty of Media Bauhaus-Universitaet Weimar Bauhausstrasse 11 99423 Weimar Germany phone: +49 3643 - 58 3722 fax : +49 3643 - 58 3709 email: kulik@uni-weimar.de web : www.uni-weimar.de/medien/vr André Kunert is a PhD student with Bauhaus-Universität Weimar's Virtual Reality Systems Group. André received a Diploma degree in media systems in 2007. His main research interests are 3D user interfaces and interaction tools.

Virtual Reality Systems Group Faculty of Media Bauhaus-Universitaet Weimar Bauhausstrasse 11 99423 Weimar Germany phone: +49 3643 - 58 3722 fax : +49 3643 - 58 3709 email: kulik@uni-weimar.de web : www.uni-weimar.de/medien/vr

Carlos Andujar is an associate professor in the Universitat Politècnica de Catalunya's software department. He's also a member of the university's Modeling, Visualization, Interaction, and Virtual Reality Research Group. His research interests include 3D user interfaces, virtual reality, large-model visualization and interactive rendering. Andujar has a PhD in software engineering from the Universitat Politècnica de Catalunya.

UNIVERSITAT POLITÈCNICA DE CATALUNYA Departament de Llenguatges i Sistemes Inform?tics Campus Nord, Edif. Omega, Jordi Girona 1-3, 08034 Barcelona, Spain Telephone: +34 9341 37964 Fax: +34 93 413 7833 email: andujar@lsi.upc.edu

Bernd Froehlich is currently a full professor with the Media Faculty at Bauhaus-Universität Weimar, Germany. From 1997 to 2001 he held a position as senior scientist at the German National Research Center for Information Technology (GMD), where he was involved in scientific visualization research. From 1995 to 1997 he worked as a Research Associate with the Computer Graphics group at Stanford University. Bernd received his M.S. and Ph.D. degrees in Computer Science from the Technical University of Braunschweig in 1988 and 1992, respectively. He has served as a program co-chair for the IEEE VR, 3DUI, IPT/EGVE and VRST conferences. He is also a co-initiator of the 3DUI symposium series and he is the 2008 Virtual Reality Technical Achievement Award winner. His research interests include real-time rendering, visualization, 2D and 3D input devices, 3D interaction techniques, display technology and support for collaboration in co-located and distributed virtual environments.

Virtual Reality Systems Group Faculty of Media Bauhaus-Universitaet Weimar Bauhausstrasse 11 99423 Weimar Germany phone: +49 3643 - 58 3732 fax : +49 3643 - 58 3709 email: bernd.froehlich@uni-weimar.de web : www.uni-weimar.de/medien/vr